

This discussion paper is/has been under review for the journal Biogeosciences (BG). Please refer to the corresponding final paper in BG if available.

Horizontal distribution of Fukushima-derived radiocesium in zooplankton in the northwestern Pacific Ocean

M. Kitamura¹, Y. Kumamoto², H. Kawakami³, E. C. Cruz⁴, and K. Fujikura¹

¹Institute of Biogeosciences, Japan Agency for Marine-Earth Science and Technology, Yokosuka, Kanagawa, Japan

²Research Institute for Global Change, Japan Agency for Marine-Earth Science and Technology, Yokosuka, Kanagawa, Japan

³Mutsu Institute for Oceanography, Japan Agency for Marine-Earth Science and Technology, Mutsu, Aomori, Japan

⁴Pacific Islands Fisheries Science Center, NOAA Fisheries, Tamuning, Guam, USA

Received: 31 December 2012 - Accepted: 27 February 2013 - Published: 2 April 2013

Correspondence to: M. Kitamura (kitamura@jamstec.go.jp)

Published by Copernicus Publications on behalf of the European Geosciences Union.

6143

Abstract

The magnitude of the 9.0 Tohoku earthquake and the ensuing tsunami on 11 March 2011, inflicted heavy damage on the Fukushima Dai-ichi nuclear power plant (FNPP1). Fission products were emitted, falling over a broad range in the northern hemisphere, and water contaminated with radionuclides leaked into the ocean. In this study, we described the horizontal distribution of the Fukushima-derived radiocesium

- in zooplankton and in seawater in the western North Pacific Ocean (500–2100 km from the FNPP1) 10 months after the accident. ¹³⁴Cs and ¹³⁷Cs were detected in zooplankton and seawater from all the stations. Because of its short half-lives, ¹³⁴Cs detected in our samples could only be derived from the FNPP1 accident. The highest ¹³⁷Cs activ-
- ity in zooplankton was same order of magnitude as that one month after the accident, and average activity was one or two orders of magnitude higher than ¹³⁷Cs activities observed before the accident around Japan. Horizontally, the radiocesium activity concentrations in zooplankton were high at around 25° N while those in surface seawater
- ¹⁵ were high at around the transition area between the Kuroshio and the Oyashio Currents (36–40° N). We observed subsurface radiocesium maxima in density range of the North Pacific Subtropical Mode Water and occurrence of many diel vertical migratory zooplanktons. These suggested that the high activity concentrations in the subtropical zooplankton at around 25° N were connected to the subsurface radiocesium and
- active vertical migration of zooplankton. However, the high activity concentrations of radiocesium in subsurface seawater did not necessarily follow the higher radiocesium activity in zooplankton. Biological characteristics of zooplankton community possibly influenced how large was contamination of radiocesium in the community but it is still unknown what kind of biological factors were important.

1 Paper

1 Introduction

The magnitude of the 9.0 Tohoku earthquake and the ensuing tsunami on 11 March 2011, inflicted heavy damage on the Fukushima Dai-ichi nuclear power plant (FNPP1). The loss of power supply and subsequent overheating, meltdowns, and hy-

drogen explosions at the FNPP1 resulted in airborne fallout over the land and the ocean. In addition to atmospheric fallout, water contaminated with radionuclides leaked into the ocean.

Numerical simulation showed that the radionuclides derived from FNPP1 circulated around the northern hemisphere (Stohl et al., 2012), and the fission products were

- actually detected in aerosol, gaseous, rain and snow samples collected in North America (e.g. Bowyer et al., 2011; Leon et al., 2011), Europe (e.g. Bossew et al., 2012; Masson et al., 2011), central Russia (Bolsunovsky and Dementyev, 2011; Melgunov et al., 2012) and Taiwan (Huh et al., 2012). The radionuclides emitted from FNPP1 were also detected from terrestrial biota not only in Japan (e.g. Hashimoto et al., 2012;
- ¹⁵ Higaki et al., 2012; Tagami et al., 2012) but also North America (Thakur et al., 2012) and Europe (Cosma et al., 2011; Pittauerova et al., 2011). As compared with the terrestrial research, however, studies on the influences of the FNPP1 accident to marine biota have been scarce. Honda et al. (2012) reported that ¹³⁷Cs in zooplankton at the time-series stations K2 (47° N, 160° E, 1900 km far from FNPP1) and S1 (30° N,
- 145° E, 900 km) one month after the Fukushima accident were two orders higher than that observed off Japan before the accident. Buesseler et al. (2012) detected the Fukushima-derived ¹³⁴Cs, ¹³⁷Cs and ^{110m}Ag in zooplankton and mesopelagic fish collected from 30–600 km offshore Japan's coast. The Fukushima-derived radiocesium has also contaminated the Pacific bluefin tuna, *Thunnus orientalis*, which is fished off
- ²⁵ the California coast (Madigan et al., 2012), and scientists conclude that the tuna transported the Fukushima-derived radionuclides across the entire North Pacific Ocean. Although most of the total fallout was simulated to fall over the North Pacific Ocean (Stohl et al., 2012), it is still uncertain whether the marine biota was contaminated with

radionuclides. Here, we describe the horizontal distribution of the Fukushima-derived radiocesium in zooplankton and surface seawater in the western North Pacific Ocean 10 months after the accident. Previously, most of reports, which described radionuclides contamination in zooplankton, provided no detail of the community structure (e.g.

- ⁵ Buesseler et al., 2012; Honda et al., 2012). To discuss the ecological impact of radionuclides contamination on marine biota, detailed information on what kind of species the community included was needed. In addition, taxonomic compositions of the community possibly affect radionuclides activity concentration in bulk communities because the activity concentration ratio is species specific and related to trophic level (Heldal
- et al., 2003). So, we describe detailed community structures of zooplankton contaminated with the Fukushima-derived radiocesium and examine whether characters of taxonomic composition in communities influenced radionuclides activity concentration in bulk communities.

2 Methods

- ¹⁵ Zooplankton and seawater samples were collected at 10 and 12 stations (Fig. 1), respectively, along the sections P10 or P10N for the World Ocean Circulation Experiment in the northwestern Pacific from January to February 2012, about 10 months after the FNPP1 accident. The southern seven stations, 59, 62, 68, 71, 77, 82 and 88, for the zooplankton sampling, were positioned in the subtropical region. On the other hand,
- the northern two stations, 106 and 112, are located in the subarctic region. Station 98 is in the transition area. The southernmost station, 59, is 2100 km away from the FNPP1. Zooplankton samples were obtained during the night by multi-oblique tows of a ring net (160 cm diameter, 0.33 mm mesh) equipped with a pressure sensor (SeaBird, SBE39) in its frame. Sampling depth of each tow was summarized in Table 1. Aliquots
- (6-12% of total volume) of the fresh samples were preserved with formalin to analyze community structure of zooplankton. Remaining samples for the measurement of radiocesium were frozen at $-20\degree \text{C}$ after sorting out fish. Sampling methods for the seawater

samples are previously descrived in Kumamoto et al. (2013). Vertical distributions of radiocesium from the stations 90, 98 and 106 have been reported by Kumamoto et al. (2013). In the present study, those from the subtropical stations 67, 71 and 77 are reported.

- After the cruise, frozen zooplankton samples were dried, pulverized, and filled up in a polypropylene container (PS-U8 type, 56 mm in diameter and 68 mm in height). ¹³⁴Cs and ¹³⁷Cs radioactivities in the pulverized samples were measured by gammaray spectrometry using a Ge detector (ORTEC GWL-120210). The Ge detector was calibrated using mixed volume sources (RIC329, Aloka Co. Ltd.). Measurement results
- of ¹³⁴Cs and ¹³⁷Cs for the certified reference material (soils collected from Fukushima; the Japan Society for Analytical Chemistry, JSAC 0471–0473) agreed with the certificated values within the errors. The detection limit of ¹³⁴Cs and ¹³⁷Cs were nearly 3.0 and 1.3 Bq kg-dw⁻¹, respectively. Because the radioactivity of ¹³⁴Cs in the two samples collected from the stations, 106 and 112, were below the detection, these were remea-
- ¹⁵ sured using a well-type Ge detector (GCW2022-7915-30-ULB, Canberra). A sample collected from the station 59 was also remeasured using the well-type Ge detector because the error of ¹³⁴Cs activities was high (more than one third of ¹³⁴Cs activity). The well-type Ge detector was calibrated using mixed volume sources (EG-ML 79, Eckert and Ziegler Isotope Products). Measurement results of ¹³⁷Cs for IAEA stan-
- ²⁰ dard materials (IAEA-443, -444, and -445) agreed with the certificated values within the errors. The detection limit of ¹³⁴Cs and ¹³⁷Cs were nearly 1.3 and 0.8 Bq kg-dw⁻¹, respectively. Radiocesium in the seawater sample was concentrated by an improved ammonium phosphomolybdate (AMP) method (Aoyama and Hirose, 2008) and was quantitatively separated from seawater by coprecipitation with AMP/Cs. Radiocesium
- activity in AMP/Cs compound was measured at the Ogoya Underground Laboratory of the Low Level Radioactivity Laboratory of Kanazawa University using high-efficiency, ultra-low background Ge-detectors (Hamajima and Komura, 2004). All radiocesium activities were decay corrected to the sampling date.

Zooplankton samples preserved with formalin sorted into higher taxa, dried at 60 °C, weighed and determined major taxa composition based on the dry weight. Species composition of the two dominant taxa, Copepoda and Euphausiacea, were analyzed on an abundance basis by microscopic observation.

5 3 Results

 134 Cs in zooplankton was detected in all stations and ranged from 1.9 to 10.5 Bq kg-dw⁻¹ (Table 1). The highest activity concentration was recorded in subtropical station 68 while the lowest one was in subarctic station 106. 137 Cs was also observed in all zooplankton samples and ranged from 2.2 to 14.9 Bq kg-dw⁻¹ (Table 1).

- High ¹³⁷Cs activity concentrations were observed at stations 68 and 71, ¹³⁷Cs in other stations were one order of magnitude lower than that in the two stations, and the lowest activity concentration was detected in station 106. ¹³⁴Cs was lower than ¹³⁷Cs in all the stations because of faster decay of ¹³⁴Cs during the 10 months after the accident and the pre-existing bomb-produced ¹³⁷Cs.
 ¹³⁴Cs and ¹³⁷Cs were detected in all surface seawater samples, ranged from 0.19
- ¹³⁴Cs and ¹³⁷Cs were detected in all surface seawater samples, ranged from 0.19 to 18.1 and from 1.32 to 23.4 mBq kg⁻¹, respectively (Table 2). Radiocesium activity concentrations were high at around the transition area (stations 94, 98 and 102), while those were low in the other stations. The horizontal distributions of ¹³⁴Cs and ¹³⁷Cs activity concentrations in surface seawater did not corresponded to these in zooplank-
- activity concentrations in surface seawater did not corresponded to these in zooplankton (Fig. 2). Figure 3 shows vertical profiles of ¹³⁴Cs and ¹³⁷Cs at the three stations, 67, 71 and 77. ¹³⁴Cs was not detected below 400 m depth while ¹³⁷Cs was observed in all the samples. The ¹³⁴Cs and ¹³⁷Cs profiles had subsurface maxima from 200 m to 300 m depth ($\sigma_{\theta} \approx 25.3$). We calculated vertical-integrated radiocesium inventory from surface to 800 m depth. The activity concentrations were corrected for radioac-
- tive decay to the sampling date. The inventories of 134 Cs at the stations 67, 71 and 77 were 520 ± 70 , 900 ± 90 and 1240 ± 100 Bq m⁻², respectively. Because the inventories reported by Kumamoto et al. (2013) were decay corrected to the day of FNPP1

accident, 11 March 2011, we recalculated inventories decay corrected to the sampling date from surface to 800 m depth at stations 90, 98 and 106. The inventories of 134 Cs were 1030 \pm 70, 3590 \pm 250, and 530 \pm 40 Bq m $^{-2}$, respectively.

Figure 4 indicates higher taxa composition of zooplankton on a dry weight basis at

- ⁵ each station. Copepods were predominant in all stations except 71, and euphausiids were also dominant throughout the study area. Pelagic snails occupied a relatively high percentage in the subtropical area. High relative biomasses of tunicates were observed at stations 77 and 98; pyrosomes and salps were dominant, respectively. Specimens of the Copepoda were identified to the species level (Table 3). Copepod diversity was high
- in the subtropical stations while low in the transition and subarctic area. In the subtropical stations, Calanidae, Euchaetidae and Metridinidae were abundant. Among them, *Pleuromamma gracilis* (Metridinidae) was the most abundant species, which occupied up to 27 % of copepod community (Stn. 82). In station 98 located in the transition area, *Metridia pacifica* (Metridinidae) and *P. gracilis* were abundant, 80 % of copepods were
- occupied by these two species. In the subarctic stations, over 75% of copepods were Metridia pacifica. Among the 47 identified copepods in this study, eight species, Euchirella curticauda, M. pacifica, Paraeuchaeta elongata, Pleuromamma abdominalis, P. gracilis, Pleuromamma quadrungata, Pleuromamma scutulata, Pleuromamma xiphias, were diel vertical migrants. These migratory species occupied more than 80% on the
- abundance basis in the subarctic and transition regions while from three to 36 % in subtropical stations. However, 15 species of Euphausiacea were identified (Table 4). Eleven of the 15 species were known as diel vertical migratory species, they occupied from 16.7 (Stn. 68) to 100 % (Stns. 106 and 112) on the abundance basis. As with copepods, euphausiid diversity was high in the subtropical stations while only *Euphau*aia pagifies accurred in the subtropical stations while only *Euphau*aia pagifies accurred in the subtropical stations.
- ²⁵ *sia pacifica* occurred in the subarctic stations.

6149

4 Discussion

Because of its short half-lives, ¹³⁴Cs ($T_{1/2} = 2.065 \text{ yr}$) detected in our all zooplankton and seawater samples could only be derived from the FNPP1 accident. The highest ¹³⁷Cs activity concentration in our zooplankton (14.9 Bq kg-dw⁻¹, Stn. 68) was the same order of magnitude as ¹³⁷Cs in zooplankton one month after the accident (13.5–

- est Os activity concentration in our zooplankton (14.9 Bq kg-dw⁻¹, Stn. 68) was the
 same order of magnitude as ¹³⁷Cs in zooplankton one month after the accident (13.5–71.5 Bq kg-dw⁻¹, Honda et al., 2012). And the average (6.6 Bq kg-dw⁻¹) was one or two orders higher than ¹³⁷Cs in zooplankton off Japan before the accident (0.09–0.4 Bq kg-dw⁻¹, Kaeriyama et al., 2008a). ¹³⁷Cs activity concentrations in zooplankton 10 months after the FNPP1 accident were concluded to be still higher than those
 before the accident.
 - Activity concentrations of ¹³⁴Cs and ¹³⁷Cs in surface seawater were lower than those observed one month after the accident (Buesseler et al., 2012; Honda et al., 2012). And the lowest one was observed in the northernmost station, 114, located in the Coastal Oyashio area. The Coastal Oyashio Water is strongly influenced by outflow from the
- Sea of Okhotsk (Katsumata and Yasuda, 2010; Sakamoto et al., 2010) and ¹³⁷Cs activity concentrations in seawater there were not elevated after the FNPP1 accident (Karasev, 2012). The low radiocesium activity in seawater in station 114 was possibly due to the Coastal Oyashio Water. On the other hand, the radiocesium activity concentrations in surface seawater around the transition region were high. The high activity
- ²⁰ concentrations were also observed in the mixed layer (Kumamoto et al., 2013). These were possibly due to advection of the contaminated waters from the coastal area of the FNPP1. Aoyama et al. (2013) and Kaeriyama et al. (2013) also reported eastward movement of direct discharged radiocesium from FNPP1 in the transition region.
- As for concerns in the subtropical area, dilution of seawater by advection, diffusion, and vertically mixing, or vertical transportation of radiocesium attached with the sinking particles into deep layers were possible explanations for the low radiocesium activity concentration in surface seawater. The bomb-produced ¹³⁷Cs, which was derived from the global fallout of the nuclear weapon tests in the 1950's and 1960's, in seawater

sometimes peaked at the subsurface in the subtropical northwestern Pacific (Aoyama et al., 2008; Povinec et al., 2003). The ¹³⁷Cs subsurface maxima were in the density ranges of North Pacific Subtropical Mode Water (NPSMW; $\sigma_{\theta} \approx 25.5$) or Lighter Central Mode Water (LCMW; $\sigma_{\theta} \approx 26.0$) and the ¹³⁷Cs has been transported from subarctic

- region to subtropics and tropics as a result of subduction (Aoyama et al., 2008). The subsurface maxima of the Fukushima derived radiocesium at subtropical stations 67, 71, 77 (Fig. 3) and 90 (Kumamoto et al., in press) in the density range of NPSMW were also observed. Those also might be transported from subarctic to subsurface in these stations by subduction.
- ¹⁰ In this study, horizontal distribution patterns did not correspond between radiocesium activity concentrations in zooplankton and those in surface seawater. That is to say, ¹³⁴Cs and ¹³⁷Cs in zooplankton were high at around 25°N (stations 68 and 71) while higher activity concentrations in surface seawater were observed around the transition area. Because zooplankton communities included many diel vertical migra-
- tory species (Tables 3–4), contaminated radiocesium in zooplankton might be derived from not only surface but also subsurface radiocesium. Especially, it was possible that the subsurface radiocesium observed in depth range of NPSMW was important source for contamination in zooplankton in subtropical stations. However, high activity concentrations of radiocesium in subsurface seawater did not necessarily follow higher ra-
- diocesium activity in zooplankton. Significant relationship was not recognized between vertical-integrated inventories of ¹³⁴Cs activity in seawater and ¹³⁴Cs activity in bulk zooplankton communities (Fig. 5). In addition, relative abundances of vertical migrants were not so high in the stations 68 and 71 compared to those in other subtropical stations (Fig. 6).
- We also examined other several biological factors whether they influenced radiocesium activity concentrations in bulk zooplankton. Because the concentration ratio of radiocesium in biota is species specific and higher stable or radiocesium concentrations were observed from animals in higher trophic level (Heldal et al., 2003; Kaeriyama et al., 2008b), we focused on taxa compositions and relative biomass of carnivores as

biological factors. The correlation between relative biomass (%) of each taxon in each community and ¹³⁴Cs activity concentration in the community are shown in Fig. 7a– h. Significant correlation was not detected from all taxa. Previously, Kaeriyama et al. (2008a) reported that ¹³⁷Cs activity concentration in zooplankton samples were high

- ⁵ when gelatinous zooplankton (Cnidaria, Chaetognatha and Tunicata) was abundant in the samples. However, such a phenomenon was not recognized in this study (Fig. 7i). Although we analyzed species compositions of the two dominant taxa, Copepoda and Euphausiacea, no species whose distribution corresponded with those of ¹³⁴Cs and ¹³⁷Cs in bulk zooplankton communities was recognized. These results suggested that
- the taxonomic composition of zooplankton did not influence the radiocesium in the bulk zooplankton community. We also hypothesized and examined that the relative biomass of carnivores had an effect on radiocesium activity concentration in bulk zooplankton. Feeding habit of zooplankton was classified according to Lalli and Persons (1997) and Ohtsuka and Nishida (1997) (Table 5). As shown in Fig. 7j, however, the correlation
- between the relative biomass of carnivores and ¹³⁴Cs activity concentration in bulk zooplankton was not significant. So, it is difficult to explain the high Cs activity concentrations in zooplankton at around 25° N by the taxa composition or relative biomass of carnivores.

Time lag is another possible explanation for high radiocesium activity in zooplank-

- ton at around 25° N. Because radiocesium accumulates in muscle or hepatopancreas of marine animals (Eisler, 2010) and uptake of ¹³⁷Cs from seawater by zooplankton was faster than excretion (Thomann, 1981), the radiocesium activity concentration in zooplankton is influenced by environmental activity concentrations not only during the sampling but also before the cruise. In stations 68 and 71, activity concentrations of the sampling but also before the cruise.
- ¹³⁴Cs and ¹³⁷Cs in seawater were possibly higher than that in other areas before the cruise. Actually, Huh et al. (2012) simulated the east-west band of the Fukushima-derived high radiation located between 20° N and 30° N one month after the FNPP1 accident.

Finally, we discuss on potential impact of the radioceium contamination in zooplankton on oceanic ecosystems. Zooplankton communities contaminated with the Fukushima-derived radiocesium included many kinds of diel vertical migratory species. These migrants go and return between higher and lower radiocesium activity layers in a

- diel cycle. In the subarctic/transition regions, accumulated radiocesium in the migrant's bodies might be transported downward and uptake of radiocesium into the mesopelagic food web through biological activities was possible. Recently, Madigan et al. (2012) reported that Pacific bluefin tuna transported the Fukushima-derived radiocesium from around Japan to California waters. They discussed that sea turtles, salmons and mi-
- ¹⁰ gratory birds may also be transport vectors of the Fukushima-derived radionuclides. Our results suggest that marine animals may transport the radionuclides not only horizontally but also vertically. Although we studied the Fukushima-derived radiocesium contamination in zooplankton based on the materials collected from surface layers, the contamination in mesopelagic communities should be researched in future. Direct
- ¹⁵ influence by high radiocesium activity in seawater correlated with the Mode Waters and vertical transportation of radiocesium though the active migration of zooplankton may be key processes of contaminations in subtropical and subarctical/transitional mesopelagic communities, respectively.

5 Conclusions

- ¹³⁴Cs and ¹³⁷Cs were detected in zooplankton and seawater samples collected from western North Pacific (500–2100 km from the FNPP1) 10 months after the FNPP1 accident. Because of its short half-lives, detected ¹³⁴Cs could only be derived from the accident. Radiocesium activities in zooplankton were high at around 25° N that was not corresponded with the horizontal distribution pattern of radiocesium activities in
- ²⁵ surface seawater. We also observed subsurface radiocesium maxima in the density range of NPSMW in several subtropical stations. Zooplankton communities included many diel vertical migrants. Both results suggested that contaminated radiocesium in

zooplankton were derived from subsurface radiocesium through the vertical migration of zooplankton in the subtropical stations. However, high activity concentrations of radiocesium in subsurface seawater did not necessarily follow higher radiocesium activity in zooplankton. Activity concentrations of radiocesium in zooplankton might be influ-

6 enced not only environmental radiocesium activity concentration but also other factors that is still unknown.

Acknowledgements. We thank the captain and crew of the R/V *Mirai*, marine technicians from the Marine Works Japan, Inc. and from the Global Ocean Development, Inc. for their support during sample collection on board. We are grateful to Hideki Kaeriyama, Jota Kanda and Francine Fiust for their constructive comments on an earlier version of the manuscript. This

work was partially supported by MEXT KAKENHI Grant no. 24110005.

References

- Aoyama, M. and Hirose, K.: Radiometric determination of anthropogenic radionuclides in seawater, in: Analysis of Environmental Radionuclides, Radioactivity in the Environment, vol. 2,
- ⁵ edited by: Povinec, P. P., Elsevier, Amsterdam, London, 137–162, 2008. Aoyama, M., Hirose, K., Nemoto, K., and Takatsuki, Y.: Water masses labeled with global fallout ¹³⁷Cs formed by subduction in the North Pacific, Geophys. Res. Lett., 35, L01604, doi:10.1029/2007GL031964, 2008.
- Aoyama, M., Uematsu, M., Tsumune, D., and Hamajima, Y.: Surface pathway of radioactive plume of TEPCO Fukushima NPP1 released ¹³⁴Cs and ¹³⁷Cs, Biogeosciences Discuss., 10, 265–283, doi:10.5194/bgd-10-265-2013, 2013.
- Bolsunovsky, A. and Dementyev, D.: Evidence of the radioactive fallout in the center of Asia (Russia) following the Fukushima nuclear accident, J. Environ. Radioact., 102, 1062–1064, 2011.
- Bossew, P., Kirchner, G., De Cort, M., de Vries, G., Nishev, A., and de Felice, L.: Radioactivity from Fukushima Dai-ichi in air over Europe – part 1, J. Environ. Radioact., 114, 22–34, 2012.
 Bowyer, T. W., Biegalski, S. R., Cooper, M., Eslinger, P. W., Haas, D., Hayes, J. C., Miley, H. S., Strom, D. J., and Woods, V.: Elevated radioxenon detected remotely following the Fukushima nuclear accident, J. Environ. Radioact., 102, 681–687, 2011.

Discussion Paper

Discussion Paper

Discussion Paper

Discussion Paper

Discussion Paper

Discussion Paper

- Buesseler, K. O., Jayne, S. R., Fisher, N. S., Ryphina, I. I., Baumann, H., Baumann, Z., Breier, C. F., Douglass, E. M., George, J., Macdonald, A. M., Miyamoto, H., Nishikawa, J., Pike, S. M., and Yoshida, S.: Fukushima-derived radionuclides in the ocean and biota off Japan, Proc. Natl. Acad. Sci. USA, 109, 5984–5988, 2012.
- Cosma, C., Iurian, A. R., Niă, D. C., Begy, R., and Cindea, C.: Considerations about the Presence of Fukushima Radionuclides in the NW Part of Romania, Romanian J. Phy., 56, 1199– 1207, 2011.
- Eisler, R.: Compendium of trace metals and marine biota: vol. 1: plants and invertebrates, Elsevier, Oxford, 610 pp., 2010.
- Hamajima, Y. and Komura, K.: Background components of Ge detectors in Ogoya underground laboratory, Appl. Radiat. Isot., 61, 179–183, 2004.
- Hashimoto, S., Ugawa, S., Nanko, K., and Shichi, K.: The total amounts of radioactively contaminated materials in forests in Fukushima, Japan, Sci. Rep., 2, 416, doi:10.1038/srep00416, 2012.
- Heldal, H. E., Føyn, L., and Varskog, P.: Bioaccumulation of ¹³⁷Cs in pelagic food webs in the Norwegian and Barents Seas, J. Environ. Radioact., 65, 177–185, 2003.
 - Higaki, T., Higaki, S., Hirota, M., Akita, K., and Hasezawa, S.: Radionuclide Analysis on Bamboos following the Fukushima Nuclear Accident, PLoS ONE, 7, e34766, doi:10.1371/journal.pone.034766, 2012.
- Honda, M. C., Aono, T., Aoyama, M., Hamajima, Y., Kawakami, H., Kitamura, M., Masumoto, Y., Miyazawa, Y., Takigawa, M., and Saino, T.: Dispersion of artificial caesium-134 and -137 in the western North Pacific one month after the Fukushima accident, Geochem. J., 46, e1–e9, 2012.
- Huh, C. A., Hsu, S. C., and Lin, C. Y.: Fukushima-derived fission nuclides monitored around Taiwan: Free tropospheric versus boundary transport, Earth Planetary Sci. Let., 319/320,
 - 9–14, 2012.
 - Kaeriyama, H., Watanabe, T., and Kusakabe, M.: Cs-137 concentration in zooplankton and its relation to taxonomic composition in the western North Pacific Ocean, J. Environ. Radioact., 99, 1838–1845, 2008a.
- Kaeriyama, H., Watanabe, T., and Kusakabe, M.: The concentration of ¹³⁷Cs and stable Cs in zooplankton in the western North Pacific in relation to their taxonomic composition, Proceeding of the 16th Pacific Basin nuclear conference (16PBNC), paper ID: P16P1197, 2008b.

- Kaeriyama, H., Ambe, D., Shimizu, Y., Fujimoto, K., Ono, T., Yonezaki, S., Kato, Y., Matsunaga, H., Minami, H., Nakatsuka, S., and Watanabe, T.: Direct observation of ¹³⁴Cs and ¹³⁷Cs in surface seawater in the western and central North Pacific after the Fukushima Dai-ichi nuclear power plant accident, Biogeosciences Discuss., 10, 1993–2012, doi:10.5194/bgd-10-1993-2013, 2013.
- Karasev, E. V.: Monitoring of ecological conditions of the far east sea, Proceeding of the 2nd international meeting of Amur-Okhotsk consortium 2011, 75–80, 2012.
- Katsumata, K. and Yasuda, I.: Estimates on non-tidal exchange transport between the Sea of Okhotsk and the North Pacific, J. Oceanogr., 66, 489–504, 2010.
- ¹⁰ Kumamoto, Y. Murata, A., Kawano, T., and Aoyama, M.: Fukushima-derived radocesium in the northwestern Pacific Ocean in February 2012, Appl. Radiat. Isot., in press, 2013.
 - Lalli, C. M. and Parsons, T. R.: Biological oceanography: an introduction, second edition, Butterworth-Heinemann, Oxford, 1997.
 - Leon, J. D., Jaffe, D. A., Kaspar, J., Knecht, A., Miller, M. L., Robertson, R. G. H., and Schubert,
- A. G.: Arrival time and magnitude of airborne fission products from the Fukushima, Japan, reactor incident as measured in Seattle, WA, USA, J. Environ. Radioact., 102, 1032–1038, 2011.
 - Madigan, D. J., Baumann, Z., and Fisher, N. S.: Pacific bluefin tuna transport Fukushimaderived radionuclides from Japan to California, Proc. Natl. Acad. Sci. USA, 109, 9483–9486, 2012.
- Masson, O., Baeza, A., Bieringer, J., Brudecki, K., Bucci, S., Cappai, M., Carvalho, F. P., Connan, O., Cosma, C., Dalheimer, A., Didier, D., Depuydt, G., De Geer, L. E., De Vismes, A., Gini, L., Groppi, F., Gudnason, K., Gurriaran, R., Hainz, D., Halldórsson, Ó., Hammond, D., Hanley, O., Holeý, K., Homoki, Z., Ioannidou, A., Isaienko, K., Iankovic, M., Katzlberger, C., Kathara, B., Kister, B., Katza, B., Katzland, K., Barta, M., Katzlberger, C.,
- Kettunen, M., Kierepko, R., Kontro, R., Kwakman, P. J. M., Lecomte, M., Leon Vintro, L., Leppanen, A. P., Lind, B., Lujaniene, G., Mc Ginnity, P., Mc Mahon, C., Malá, H., Manenti, S., Manolopoulou, M., Mattila, A., Mauring, A., Mietelski, j. W., Møller, B., Nielsen, S. P., Nikolic, J., Overwater, R. M. W., Pálsson, S. E., Papastefanou, C., Penev, I., Pham, M. K., Povinec, P. P., Ramëback, H., Reis, M. C., Ringer, W., Rodriguez, A., Rulík, P., Saey P. R. J., Samanu, V. Sablascara, C., Sarbati, C., Silabilar, B. V. Sädaratöm, C., Sagna, J. Sablascara, S. Santa, J., Santa, S. S. Santa, J., Samanu, V. Sablascara, C., Sarbati, C., Silabilar, B. V. Sädaratöm, C., Sagna, J. Sablascara, S. Santa, J., Santa, J., Santa, S. Santa, J., Santa, S. Santa, J., Santa, S. Santa, J., Santa, J.
- sonov, V., Schlosser, C., Sgorbati, G., Silobritiene, B. V., Söderström, C., Sogni, R., Solier, L.,
 Sonck, M., Steinhauser, G., Steinkopff, T., Steinmann, P., Stoulos, S., Sýkora, I., Todorovic,
 D., Tooloutalaie, N., Tositti, L., Tschiersch, Ugron, A., Vagena, E., Vargas, A., Wershofen,

iscussion Paper

Discussion Paper

and Zhukova, O.: Tracking of Airborne Radionuclides from the Damaged Fukushima Dai-Ichi Nuclear Reactors by European Networks, Environ. Sci. Technol., 45, 7670–7677, 2011.

- Melgunov, M. S., Pokhilenko, N. P., Strakhovenko, V. D., Sukhorukov, F. V., and Chuguevskii, A. V.: Fallout traces of the Fukushima NPP accident in southern West Siberia (Novosibirsk, Russia), Environ. Sci. Pollut. Res. Int., 19, 1323–1325, 2012.
- Ohtsuka, S. and Nishida, S.: Reconsideration on feeding habites of marine pelagic copepods (Crustacea), Umi no Kenkyuu, 6, 299–320, 1997 (in Japanese with English abstract).

Pittauerova, D., Hettwig, B., and Fischer, H. W.: Fukushima fallout in northwest German environmental media, J. Environ. Radioact., 102, 877–880, 2011.

- Povinec, P. P., Livingston, H. D., Shima, S., Aoyama, M., Gastaud, J., Goroncy, I., Hirose, K., Huynh-Ngoc, L., Ikeuchi, Y., Ito, T., La Rosa, J., Kwomg, L. L. W., Lee, S.H., Moriya, H., Mulsow, S., Oregioni, B., Pettersson, H., and Togawa, O.: IAEA'97 expedition to the NW Pacific Ocean-results of oceanographic and radionuclide investigations of the water column, Deep-Sea Res. II, 50, 2607–2637, 2003.
- Sakamoto, K., Tsujino, H., Nishikawa, S., Nakano, H., and Motoi, T.: Dynamics of the Coastal Oyashio and its seasonal variation in a high-resolution Western North Pacific Ocean Model, J. Phisc. Oceanogr., 40, 1283–1301, 2010.

Sawamoto, S.: Order Euphausiacea, in: An illustrated guide to marine plankton in Japan, edited by: Chihara, M. and Murano, M., Tokai University Press, Tokyo, 1204–1226, 1997.

- Stohl, A., Seibert, P., Wotawa, G., Arnold, D., Burkhart, J. F., Eckhardt, S., Tapia, C., Vargas, A., and Yasunari, T. J.: Xenon-133 and caesium-137 releases into the atmosphere from the Fukushima Dai-ichi nuclear power plant: determination of the source term, atmospheric dispersion, and deposition, Atmos. Chem. Phys., 12, 2313–2343, doi:10.5194/acp-12-2313-2012, 2012.
- Tagami, K., Uchida, S., Ishii, N., and Kagiya, S.: Translocation of radiocesium from stems and leaves of plants and effect on radiocesium concentration in newly emerged plant tissues, J. Environ. Radioact., 111, 65–69, 2012.
 - Taki, K.: Vertical distribution and diel migration of euphausiids from Oyashio Current to Kuroshio area off northeastern Japan, Plankton Benthos Res., 3, 27–35, 2008.
- ³⁰ Thakur, P., Ballard, S., and Nelson, R.: Radioactive fallout in the United States due to Fukushima nuclear plant accident, J. Environ. Monit., 14, 1317–1324, 2012.
 - Thomann, R. V.: Equilibrium model of fate of microcontaminants in diverse aquatic food chains, Can. J. Fish. Aquat Sci., 38, 280–296, 1981.

6157

Table 1. Radiocesium activities in zooplankton in western North Pacific Ocean 10 months after the FNPP1 accident. The radiocesium activities and biomasses are based on the dry weight. The radiocesium activities were decay corrected to the date of samplings. The uncertainty of radiocesium activity is the sum of errors due to the gamma counting, calibration, and cascade correction.

Station	Latitude (N)	Longitude (E)	Depth (m)	Sampling date	Sampling layer (m)	SST (°C)	Salinity	¹³⁴ Cs (Bq kg-dw ⁻¹)	¹³⁷ Cs (Bq kg-dw ⁻¹)	Biomass (g-dw m ⁻²)
59	19°10.1′	149°19.3'	5556	14 Jan 2012	0-198	27.6	34.76	4.5 ± 0.3	4.7 ± 0.2	0.67
62	21°10.8′	149°20.4'	5392	15 Jan 2012	0-218	26.7	34.78	3.1 ± 1.0	5.7 ± 1.0	0.72
68	24°30.0′	149°20.7'	5773	17 Jan 2012	0-211	24.0	35.20	10.5 ± 1.5	14.9 ± 1.3	0.49
71	26°30.0′	149°20.1'	6100	18 Jan 2012	0-209	23.0	35.08	8.2 ± 1.4	13.7 ± 1.3	0.48
77	29°59.2′	149°16.0′	6194	20 Jan 2012	0-223	19.9	34.86	3.4 ± 0.9	4.6 ± 0.9	0.82
82	32°30.0′	149°20.1'	5949	24 Jan 2012	0-194	18.7	34.70	4.0 ± 1.1	4.8 ± 1.0	0.79
88	34°15.1′	149°10.2′	6169	25 Jan 2012	0-222	18.6	34.73	3.8 ± 1.0	5.2 ± 0.9	0.76
98	37°25.1′	147°12.1′	5677	1 Feb 2012	0-234	12.5	34.23	5.2 ± 0.9	8.4 ± 0.9	0.78
106	40°05.1′	145°22.3'	5374	4 Feb 2012	0-191	3.7	33.34	1.9 ± 0.3	2.2 ± 0.1	2.73
112	41°44.8′	144°07.5′	1484	5 Feb 2012	0-173	1.6	33.17	2.1 ± 0.4	2.2 ± 0.2	2.56

Table 2. Temperatures, salinities and radiocesium activities in surface seawater collected in western North Pacific Ocean 10 months after the FNPP1 accident. The radiocesium activities were decay corrected to the date of samplings. The uncertainty of radiocesium activity is the sum of errors due to the gamma counting, calibration, and cascade correction.

Station	Latitude	Longitude	Depth	Sampling date	SST	Salinity	134Cs	137Cs
	(N)	(E)	(m)		(°C)		(mBq kg ⁻¹)	(mBq kg ⁻¹)
60	19°49.8′	149°19.8′	3691	16 Jan 2012	27.2	34.82	0.21 ± 0.03	1.72 ± 0.11
63	21°49.8′	149°19.8′	5625	17 Jan 2012	26.2	34.82	0.28 ± 0.03	1.69 ± 0.10
67	24°14.4′	149°01.8′	5782	18 Jan 2012	23.9	35.20	0.51 ± 0.05	2.05 ± 0.12
71	26°30.0′	149°20.4′	6100	19 Jan 2012	23.0	35.08	0.69 ± 0.06	2.49 ± 0.14
77	29°58.8′	149°15.0′	6194	23 Jan 2012	19.9	34.86	1.20 ± 0.08	3.01 ± 0.16
81	32°09.6′	149°19.8′	5545	24 Jan 2012	18.6	34.72	0.56 ± 0.05	2.21 ± 0.12
90	34°45.6′	148°52.2′	6143	28 Jan 2012	18.0	34.73	0.94 ± 0.09	2.60 ± 0.17
94	36°04.8′	148°03.0′	5805	1 Feb 2012	13.0	34.42	8.44 ± 0.50	11.6 ± 0.6
98	37°25.2′	147°11.4′	5677	4 Feb 2012	12.5	34.23	16.3 ± 0.9	22.7 ± 1.1
102	38°45.0′	146°19.2′	5290	5 Feb 2012	10.2	34.23	18.1 ± 1.0	23.4 ± 1.2
106	40°04.8′	145°22.2′	5374	5 Feb 2012	3.7	33.34	3.99 ± 0.24	6.45 ± 0.35
114	42°10.2′	143°48.6′	725	7 Feb 2012	0.4	32.48	0.19 ± 0.03	1.32 ± 0.08

Discussion Paper | Discussion Paper | Discussion Paper | Discussion Paper

6159

 Table 3a. Copepods collected from western North Pacific Ocean 10 months after the FNPP1 accident. Asterisks show diel vertical migratory species.

Таха	Station occurred	Таха	Station occurred
Calanoida		Calanoida (continued)	
Acartidae		Calocalanidae	
Acartidae spp.	59, 62, 68, 71, 77, 82, 88	Calocalanidae sp.	88
Aetideidae		Candaciidae	
Aetideus acutus	59, 62, 68, 71, 77, 82, 88	Candacia bipinnata	77
Eucirella amoena	71	Candacia catula	59
Euchirella curticauda*	71, 88	Candacia ethiopica	62
Gaetanus minor	71	Paracandacia bispinosa	59, 71
Gaetanus spp.	68, 98, 112	Paracandacia truncata	62, 68
Undeuchaeta plumosa	77	Centropagidae	
Arietelidae		Centropages elongatus	59, 62, 71, 77, 82, 88, 98
Arietellus sp.	59	Centropages violaceus	77
Augaptilidae		Clausocalanidae	
Augaptilidae sp.	62	Clausocalanus spp.	59, 62, 71, 77, 82, 88, 98
Haloptilus acutifrons	71	Microcalanus pygmaeus	98
Haloptilus longicornis	59, 62, 68, 71	Pseudocalanus sp.	98
Haloptilus ornatus	59	Eucalanidae	
Haloptilus spiniceps	71	Eucalanus crassus	82
Haloptilus spp.	68, 71, 77, 82, 88	Eucalanus spp.	62, 68, 71, 77, 82, 88, 98
Calanidae		Rhincalanus cornutus	82, 88
Calanus spp.	62, 68, 71, 77, 82, 88, 98	Euchaetidae	
Canthocalanus pauper	62, 68	Euchaeta rimana	59, 62
Cosmocalanus darwini	59, 68, 71, 77, 82, 88	Euchaetidae sp.	59, 62, 68, 71, 77, 82
Nannocalanus minor	59, 62, 71, 77, 82, 88	Paraeuchaeta elongata*	112
Neocalanus gracilis	68, 71, 77	Paraeuchaeta longicornis	68, 71, 82, 88
Neocalanus spp.	106, 112	Paraeuchaeta media	62, 68

Table	3h	Continued.
Iable	JD .	Continueu.

Таха	Station occurred	Таха	Station occurred
Calanoida (continued)		Calanoida (continued)	
Euchaetidae (continued)		Phaennidae (continued)	
Paraeuchaeta spinosa	71	Xanthocalanus spp.	59
Paraeuchaeta tuberculata	59, 77	Pontellidae	
Heterorhabdidae		Pontellina morii	59
Heterorhabdidae spp.	59, 62, 68, 71, 77, 82, 88, 112	Pontellina plumata	62
Heterorhabdus papilliger	71	Pseudocyclopidae	
Heterorhabdus subspinifrons	77	Pseudocyclopidae spp.	62, 71
Heterorhabdus vipera	62, 68	Tharybidae	
Lucicutiidae		Tharybidae sp.	98
Lucicutia flavicornis	59, 62, 68, 71, 77, 82, 88	Undinula vulgaris	82
Lucicutia gaussae	68	Cyclopoida	
Metridinidae		Oithonidae	
Metridia pacifica*	98, 106, 112	Oithona spp.	59, 62, 68, 71, 82, 88, 98, 112
Pleuromamma abdominalis*	59, 62, 68, 71, 77, 82, 88, 98	Poecilostomatoida	
P. gracilis*	59, 62, 68, 71, 77, 82, 88, 98	Corycaeidae	
P. quadrungrata*	68, 71, 77	Corycaeidae spp.	59, 62, 68, 71, 77, 82, 88, 98
P scutulata	106, 112	Oncaeidae	
P. xiphias*	59, 98	Oncaeidae spp.	59, 62, 68, 71, 77, 82, 88
Paracalanidae		Sapphirinidae	
Paracalanus spp.	82, 88	Copilia quadrata	59
Phaennidae		Copilia mirabilis	71, 82
Phaenna spinifera	71, 82	Copilia spp.	62, 68
Phaennidae spp.	98	Sapphirina spp.	62, 68, 71, 77
Xanthocalanus pinguis	59, 62		

6161

Table 4. Occurrences of Euphausiacea in western North Pacific Ocean 10 months after the

 FNPP1 accident with notes on their vertical distribution during the day and the night. Asterisks
 show diel vertical migratory species. *Euphausia* spp. and *Stylocheiron* spp. were unidentified juvenile or damaged specimens. SML means surface mixed layer.

Species	Stations occurred	Depth range (m) of distribution			
		Day	Night	References	
Euphausia brevis*	59, 68, 71	0–300	0–100	Sawamoto (1997)	
E. diomedeae*	77	100–300	0–100	Sawamoto (1997)	
E. gibboides*	71, 88	300–700	0–300	Sawamoto (1997)	
E. mutica*	59, 62, 82	100–500	0–100	Sawamoto (1997)	
E. pacifica*	98, 106, 112	0–100	50-400	Taki (2008)	
E. recurva*	71, 77, 82, 88	100–500	0–100	Sawamoto (1997)	
E. similis*	82	200–500	100–200	Sawamoto (1997)	
E. tenera*	59, 82, 88	100–300	0–200	Sawamoto (1997)	
<i>Euphausia</i> spp.	68, 77, 82, 88				
Stylocheiron affini	59, 62, 71, 77, 82	0–400	0–400	Sawamoto (1997)	
S. abbreviatum	82, 88	100–600	100–600	Sawamoto (1997)	
S. shumii	62, 71, 82	0–200	0–200		
Stylocheiron spp.	62, 68, 71, 88				
Thysanoessa inspinata	98	25–150	0–150	Taki (2011)	
T. longipes*	98	140–300	0–140	Sawamoto (1997)	
Thysanopoda aequalis*	59, 62, 71	300–600	SML	Sawamoto	
T. tricuspidata*	71	100–500	50–200	Sawamoto (1997)	

6162

Discussion Paper | Discussion Paper | Discussion Paper | Discussion Paper

Discussion Paper | Discussion Paper | Discussion Paper | Discussion Paper

Particle feeder	Detritivore	Carnivore
Pelagic snails Copepoda Acartidae Aetideidae except <i>Euchirella</i> Calanidae Calocalanidae Centropagidae Clausocalanidae Eucalanidae Lucicutiidae Metridinidae Paracalanidae Pseudocyclopidae Oithonidae Tunicata	Ostracoda Copepoda Phaennidae Oncaeidae Tharybidae	Cnidaria Cephalopoda Polychaeta Amphipoda Copepoda Arietelidae Augaptilidae Candaciidae Corycaeidae Euchaetidae Euchaetidae <i>Euchirella</i> Heterorhabdidae <i>Pontellina</i> Sapphirinidae Euphausiacea Decapoda Stomatopoda larvae Chaetognatha

Table 5. Classification for feeding habits of zooplankton according to Lalli and Persons (1997) and Ohtsuka and Nishida (1997).

6163

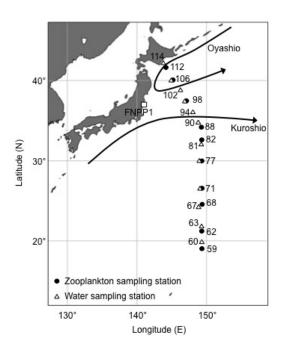


Fig. 1. Sampling locations of zooplankton and seawater samples in the western North Pacific Ocean. Black circles and white triangles denote sampling stations for zooplankton and surface seawater, respectively. The Fukushima Dai-ichi nuclear power plant is also shown as a white square in this map.

Discussion Paper | Discussion Paper |

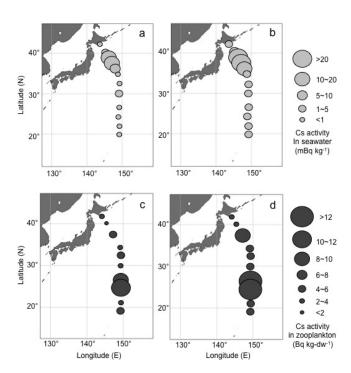
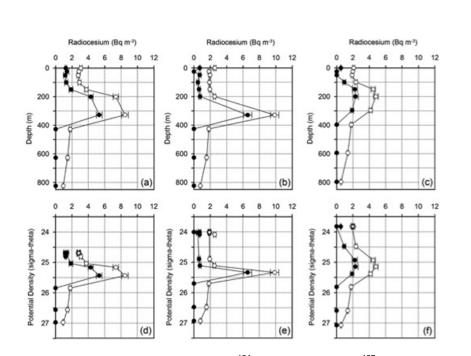
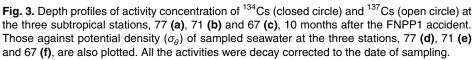


Fig. 2. Horizontal distributions of radiocesium activity concentrations in surface seawater and zooplankton in the western North Pacific Ocean 10 months after the FNPP1 accident. **(a)** ¹³⁴Cs activity in surface seawater, **(b)** ¹³⁷Cs activity in surface seawater, **(c)** ¹³⁴Cs activity in bulk zooplankton community, **(d)** ¹³⁷Cs activity in bulk zooplankton community. All the activities were decay corrected to the date of sampling.

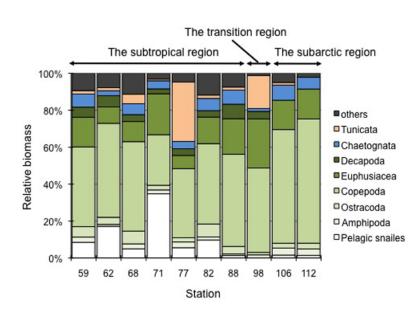
6165

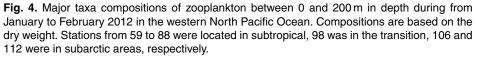




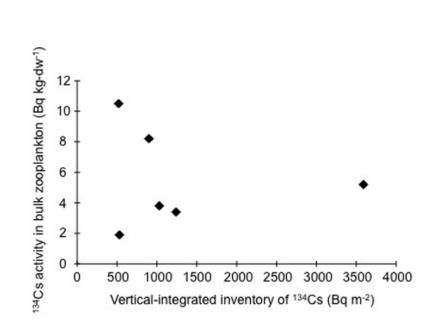
Discussion Paper | Discussion Paper | Discussion Paper | Discussion Paper

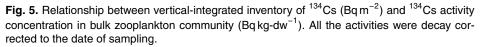
Discussion Paper | Discussion Paper | Discussion Paper |





6167





Discussion Paper

Discussion Paper

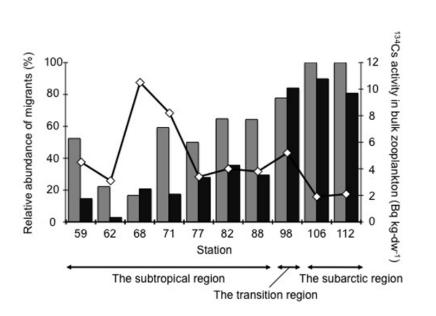


Fig. 6. Relative abundance (%) of diel vertical migratory species of euphausiids (gray bar) and copepods (black bar) in the euphausiid and copepod communities, respectively, in each station. A line graph shows spatial change of ¹³⁴Cs activity concentrations decay corrected to the sampling date in bulk zooplankton communities at the 10 stations in western North Pacific 10 months after the FNPP1 accident.



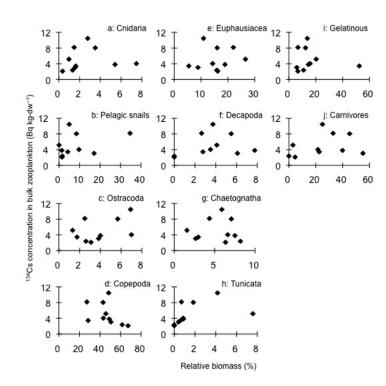


Fig. 7. Relationships between relative biomass of each taxon and ¹³⁴Cs activity concentration in bulk zooplankton community **(a–h)**, between relative biomass of gelatinous zooplankton (Cnidaria, Chaetognatha and Tunicata) and ¹³⁴Cs in bulk zooplankton **(i)**, and between relative biomass of carnivores and ¹³⁴Cs in bulk zooplankton **(j)**. All the activities were decay corrected to the date of sampling.

Discussion Paper

Discussion Paper